



RCT MONITOR Your Energy Management Platform

Intelligent tank, meter & object monitoring via Web & Mobile App

- All your tanks, meters & installations always in view
- Minimum level & event alarms
- Consumption & demand analysis
- Valuable information about your resources
- New digital services for your business & the best proactive customer service





Remote Control Technology



Simply and securely communicate, visualise, alert & analyse

Smart tank, energy & object monitoring

With the RCT Monitor App, you can turn your PC or smartphone into an efficient monitoring centre. The IoT platform is a cloud-based solution for applications in the "Internet of Things" of the energy world. The easy and intuitive to use platform offers diverse processing and evaluation functions for simple to complex data management.

The best database for your business

All data from countless RCT IoT devices can be conveniently recorded, managed, analysed in the RCT Monitor App and automatically transmitted to various reporting centres .

You decide where the messages are documented and who gets to see the data. By analysing the information, insights can be gained, well-founded and strategic decisions can be made much easier and new business models can be developed.

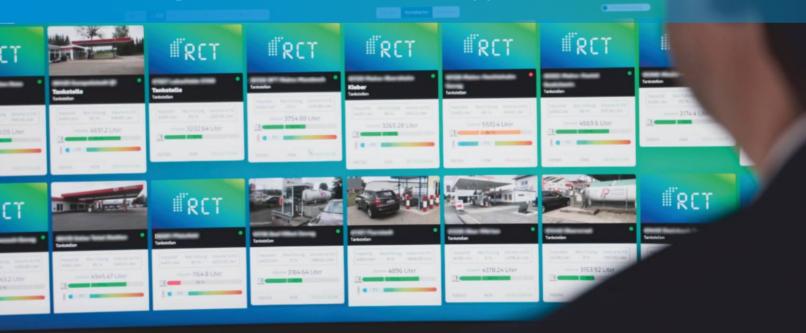
Data as a service that also reaches your customers

Via the RCT Monitor platform, not only you, but also your customers, logistics employees or individual petrol stations and properties can gain access to the relevant tank and property data. Grant differentiated access authorisations to various instances or set up automatic notifications via email, push message or SMS.

Data as a service through differentiated user access, plus targeted data & alarm forwarding for different instances, e.g.:

- Central Administration & Maintenance
- Merchandise Management & Purchasing
- Individual property management & service stations
- Logistics staff, tanker fleet
- Caretaker & emergency services
- End users

All your tanks, meters & installations at a glance in the RCT Monitor App



RCT MONITOR

FOR STATIONARY & MOBILE TANKS, BARRELS & CONTAINERS

Full resource & demand control

Level monitoring for energy suppliers, petrol station operators, municipalities & building management companies - also useful for individual tanks & private users

Can be personalised e.g. logo/colours/			Filter by application					View as table index cards geodata						Export functions				
functions	= Yo	ur Logo																Zur Webseite 🕯
	Suche	C ⁴ 🗢 28 👥 23	00 Z . I	0 <u>0</u> 0	<i>≴</i> ∘ ∰t∙ ⊙∘		abellen	Karteikarti	en Ge	odaten			Gnippenda	stellung				Hinzufüj en +
Groupings	- LPG Ta	inks															,	4/4 XL5 ₹
e.g. by medium/	St. SID 🔻	Anzeigename	Kapazität	Max Füllung	Prozentsatz		Messwert	Bedarf	Einheit	Letzte Meldung	Alarm	Batterie	Temperatur	Signal	Wert	Bild Lag	e Info	Produktname III
customer/property	20 1021	NEW Sumitteen Treast - darkettern	6.400	85 %	(A0%)		2.560	2.880	lts	08.10.20 04:05	٠	9 v IED		18 /8	364	₽ ₽	P	
customer, property	<u>(10</u> 90526)	MUV Sectors in the set of the sector of the	6.400	85 %	655		4.132	1.308	lts	08.10.20 04:11	•	9 v 80		22 48	486	P	D	
	GR HELES	AES: Remainshang Behalter 1	6.400	85 %	28%		1.821	3.619	lts	08.10.20 04:05	٠	9 v ND		25 dB	300		P	
	<u>a</u> 1996	SOF frequency OT 250746(e)154	6.400	85 %	59%		3.757	1.683	lts	08.10.20 03:59	•	9 V 60		17 08	458	₽ 0	ρ	
	Heizöl	tanks				Der Gesamtl		9.490									21	/21 XLS 🎍
EXAMPLE	St. SID V	Anzeigename	Kapazität	Max Füllung	Prozentsatz		Aesswert	Bedarf	Einheit	Letzte Meldune	Almen	Batterie	Temperatur	Figural	Most	Rild I an	e Info	Produktname III
O constant fill lavala	GE NEZS	629 Stedenichicra - Inast it	6.400	BS %	Prozentsura		4.784	656	lts	08.10.20 04:07	-	SVID	rerepentus	addinar		no cage	0	Proconcisione into
Overview fill levels	GD 3625	MULTING STREET OF MALE AND A STREET	6.400	85%	C 76%		4.710	730	lts	08.10.20 04:07		9480		The state	538		P	
	CD Notes	May merandicas III i advanteors	6.400	85 %	73.5		4.685	755	its	0810.20 04:08		9480		18-08-4	535			
All current tank levels	<u>(1</u> 1628	8537 micropandom-y - invited a	6.400	85 %			545	4.895	Its	08.10.20 04:08		9 v 80		25 00	130	G	P	
	<u>(21</u> 1925	NEW Gegensteinneider St. Matter	6.400	85 %	SAN		3.430	2.010	lts	08.10.20 04:08		9.480		13 68	431	■ 0	ρ	
& messages at a glance	<u>මා</u> නම්ප	\$154 Marchadorff - Arsall 17	6.400	85 %	66 %		4.204	1.236	its	08.10.20 04:10	•	9 v 160		15 08	491	• •	ρ	
	<u>CD</u> 1835	NGH Partney ST Villo Halor Favori 8 - Behalaw 1	6.400	85 %	G 08.9-		3.099	2.341	its	08.10.20 04:06	•	9v IID		9 68	407	• •	ρ	
	<u>CD</u> 1625	Mill Prochase ST Bennyselser Frankl. 1 - Bakkilaer 1	6.400	85 %	C 10%		5.134	306	lts	08.10.20 04:04	•	9 v 180		15 dB .al	587		P	
Critical conditions	<u>(1)</u> ==4,13	Will Lange Few Stratin Endury	6.400	85 %	AS N		2.880	2.560	lts	08.10.20 04:05	•	9v80		10.08	394		P	
immodiately recognic	<u>GD</u> 92255	1423年3月 年 6月1日4月2日4月1日	6.400	B5 %	85%		5,447	0	lts	08.10.20 04:05	•	9 v BD		18 d8	631	© ♥	ρ	
immediately recognis-																		
able through coloured									- In	w of		dor	nand	for				
\sim								פוט	pre	ay of re	dl	uer	nand	101				
markings								1										

individual tanks & groups

RCT. Simplify monitoring.

0/

ПГС

 \circ

AQUA MULTI

 \bigotimes

I PG

RCT MONITOR FOR METERS, HEATING SYSTEMS, TECHNICAL INSTALLATIONS & CONDITIONS IN BUILDINGS

- Meter readings/pulses e.g. oil, gas, electricity, water, operating hours Temperatures of the heating circuit, room & media temperature
- Relative humidity
- System malfunction/failure
- Motion detector
- Pressure
- Customised sensors & applications

Automatic documentation & targeted alerting

Plant monitoring for facility management, public buildings, public utilities & energy suppliers

	= iii.80	Ţ						
EXAMPLE	dgh	× • 51 @ 28 [4 @ 54 @	n 22 ⇔ 52 <i>\$</i> 36 @ 27 Tabelle	n Karteikarten Geodater		Uistendarst	ellung	
Overview meter readings	St. SID V	Anzeigename	Zähler	Einheit Letzte Me	dung Alarm	Batterie	Signal	Bild
	စာ ခ်ရာရန် ^က ်	Strom DGH	007033941	0 Kwh 21.06.210	7:30	99 V	TI dB 📕	
All current meter readings	en (%GH)	Wasser DGH	00000074 <mark>16</mark>	4 m3 2106.210	6:00	99 v 📼	11.08	
& messages at a glance	co (4444)	Strom DGH	0 1 3 1 1 2 5 0 3 0 0	0 Kwh 21.06.21		99v 📼	11 011	
with filter, grouping &	en (1965)	Wasser DGH	0 0 0 0 0 0 2 0 9 7 1	0 m3 2106210		9.9 v 🛤	11 dB	
export functions	= ((°; 86; °; °; °; °; °; °; °; °; °; °; °; °; °;	Strom DGH	0 0 0 0 0 2 9 7 7 4 4	2 Kwh 21.06.21		997	7 d8	
export functions		A ≈ CD ⇒ N J R A P Takin Ratikutus Großen		6 Kwh 21.06.21		99480	6 dB and	
Critical conditions & alarms			4 6 1	9 m3 20.06.21	9:00	9.9 v 80	7 d8	
immediately recognisable	₫ ̂RCT	IRCT IRCT		5 Kwh 2106.21	0.10	9.5 v 10	9 d8	
through coloured markings	Wasser DGH Stro	ım DGH Ölzähler DGH	Wasser Kita 📍 😽 😽	7 m3 2106.21 (9:00	9.9 v 📼	6 dB at	
thi bugh coloured markings	()A RELEASE ()I RELEASE ()I RELEASE ()I RELEASE ()I ()I		() A 2005/005 0 () 1 2005/005 0 () 1 2005/005 0	m3 20.06.21	4.71	994 8 7	6.68.4	
	(): 5227322 • (): (): ():							
	A4040 60223038	ANDERS COLUMN	/164.039 20.06.211295					
	Ø	(III)	\square	Cr.	50	þ		ŀ
		(-e-)		00		Lo Lo		Ч



k

Temperature

Pressure

Counter

Contact

MULTIview

Heating

The main features

- **Overview** of all levels, measured values, conditions
- **Fully automatic data acquisition** at definable intervals (daily/hourly, etc.) & on event
- Notification of definable limit values & alarms (e.g. minimum/maximum fill levels, leakage, filling, system malfunction, etc.) forwarding as push message, e-mail & SMS also possible
- **Virtual alarms** e.g. in the event of exceptional consumption
- **Grouping functions** e.g. customers/media...
- Demand display of individual tanks & groups
- **Graphical visualisation** of history data (bar chart/ line chart/table)
- **Consumption analysis & comparison** of different time periods
- Extrapolation: How long will the tank content last?
- Location recording automatic/manual
- **Recording & display of geodata** for optimal route planning
- **Logbook & documentation** of object information, photos, filling logs, prices, inspections etc.
- Export functions e.g. to Excel
- **Differentiated access** for administrators, employees & customers to the relevant tank & property data
- **Messenger functions** for direct contact with customers & employees

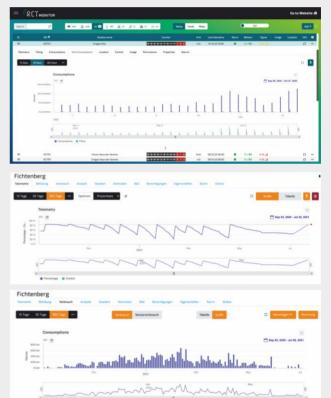




SMART SERVICES Controllable with voice assistants such as Siri, Alexa, Google ...

= 1	RCTMO	INITOR									_	Go to	Website
Search		C	- 2 × 5 × 4 × 0 ×		Totles	Carst	Maga		•	in .			A4 *
		Diplograme	Tengerature	. Unit	Min	-	Last telenetry V	-	Battery	Spec	anage .	Location	-
1	10180	Nackiau/166 2 Sportlarholm FKB	1//5	15			6610.3016/00		10.480	time.			
1	10014	Hexp15tr 47 WWT	A1112	10			1810221601		10.480	tom.d.			
4	Habit .	Nacklauf HI	ALIT:	×.		.85	0810.2016.50		70.000	10.4			
1	12441	Rackauf Htt	49.47C	2			0810.2016.50		W. ID	THE A			
1	0.80	Raphast HI	and are presented	4			08.10.20 16.50		10,000	100			
1	NUMBER	FE 35 WWHAT	SAPE D	12	- 66	45	08/0.2017/02	•	10.482	75-02.4			
1	89625	midz WW Terrig	ALIC MARK	10			08.10.20 17:04		0.00	mmal			
1	entitati	Cheselstr W.Pvi	210	1			08.10.20 17-01		VI VIII	it should			
4	SER	OR Gensler VL		12			08.10.2017-08		10,480	ne.d			
1	attening .	Isarstell'A.	144 March 100 Ma	2			66.10.2017.05		10.000	the state of the s			
1	approx.	R DT1221-6L	40.4°C p	×.	90	18	08.15.20 17:05		10.00	In max			
1	NRO	Dispotery W.Sale		2			08.53.2017/05		T-SD	no.d			
1	NUM	Arrichted 6.47	11.0% D	12	. 85	123	05.10.20 17:05		10+80	bellad.			
1	00/201	Mubile H KT	e 20°C	2			0830.2017.05		NO VIED				
1	100.025	Salvestr 7 Druck	49.872	1			0810.2217-05		10.000	and.			
1	446317	Modula II Missili	C -117C	2			6810.2017.08		10.480	Dist. of			
1	scape.	R.07133-WL	and areas in	2	19	30	0630.3011.09		10.00	244			
1	10/840	Ricklauf HK 3 Sportlerfreim FKB	CONTRACTOR OFFICE	10			0830201110		10.480	in an al			
1	101429	W. Multicencings0		10		15	0610,201716		11+80				
1	10.767	Rick HK THW Katastrophenic huntzrantnam	A 10 10 10 10 10 10 10 10 10 10 10 10 10	1			08 15 25 11 35		00 v #ED	0.00 al			
1	1004	Backing Firk #52 Workstatt	MATE D	. 4			06.10.00 17-90		10,000	atenad .			
1	36200	Richard HI	50.9%	τ.			0810.2017.45		10,180	Tren.d.			
1	10060	Auf even Riget 11	Set 9	7	58	99	08.10.2017.50		10.00				
1	DOTO: N	Larray Kells II	4170			45	03 10 20 17 57		12.480	100			





WEB APP as desktop application

Open web browser on PC and enter the following URL: https://app.rctmonitor.com

MOBILE APP "RCT Monitor"

Download free of charge in the App Store for IOS and Android





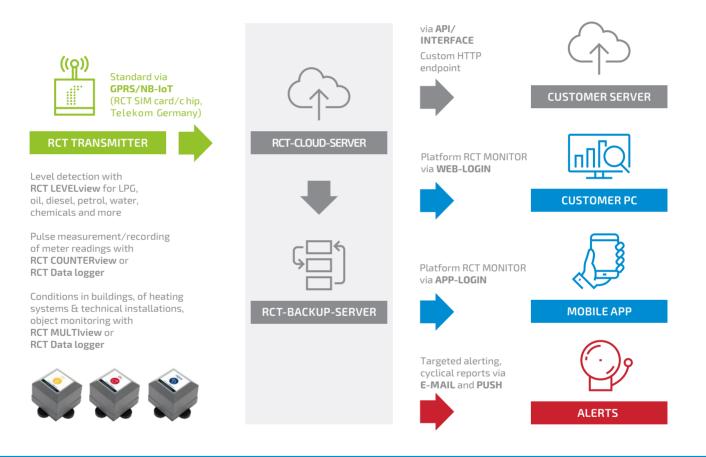
Data Management & Security

Secure end-to-end digitisation - data exactly where it is needed

The transmission from the IoT transmitting units to the server is encrypted via IPSec tunnel of Deutsche Telekom, via GPRS encrypted by IMSI and SID or via NBIoT via IP VPN. Other transmission options such as Sigfox, LoRa and CATM1 are also possible upon customer request.

RCT also offers programming interfaces (API) for data forwarding, organises equipment and user accounts, configures the data solutions and much more. Data monitoring is carried out via Mobile & Web App by operating a web server at Amazon Web Services. All data is stored redundantly on different servers in different countries. RCT uses the services and hardware of Amazon and Telekom for this purpose. Customer-specific developments can also be stored with other providers.

RCT processes personal data within the meaning of Art. 4 No. 2 and Art. 28 of the GDPR.



Standard or customised? Data management solutions for every requirement profile

The wide range of possible applications for RCT technology - from energy suppliers, municipalities and logistics companies to private tank users brings with it a wide variety of requirements. That's why we offer platforms and data management solutions tailored exactly to your needs: Start quickly and easily with the standard "RCT Monitor" platform or let us develop a solution tailored exactly to your requirements **exactly for your business, in your design and data sovereignty in your hands!**

Top data service that pays off

How you benefit and create long-term added value for your business

ENERGY SUPPLIER & MANAGER

Full resource control, automated processes & the best customer service

- End-to-end digitalisation of all energy resources, goods & processes
- Reduced administrative effort through automated complete documentation & traceability
- No control rounds or reading on site
- Exact determination of demand of individual tanks/groups
- Consumption analysis & comparisons
- Pre-calculation of filling times
- Data-based decisions, precise planning
- Save time & costs through complete automation, optimal route planning & efficient processes
- Competitive advantage through top service for energy customers: Seamless energy supply, proactive offers according to real needs, energy diary & consumption control for customers via Web & App ...
- New smart business models & service offers

LOGISTICS & TANKER FLEET

Efficient planning & tools on the road

- Precisely plannable energy deliveries according to real demand
- Reduction of logistics costs through optimal route planning
- Information on location & customers incl. geodata of the tanks
- Logbook & documentation of fillings & on-site tank inspections via App
- Emergency instructions, service & contact addresses







EMERGENCY SUPPORT & SERVICE

No downtimes due to punctual alerting

- Immediate notification of the correct reporting office/person via the platform or as a forwarding via push message, e-mail or SMS
- Early detection of problems enables fast, targeted action & minimises downtime
- More safety & availability less unproductivity & losses

TANK USERS & END CUSTOMERS

The direct link to your energy customers

- Energy diary & convenient consumption control through own access to the platform via Web & App
- Efficient use of tank capacity
- Proactive offers according to real demand
- Plannable energy purchase at favourable prices & pool order with other energy customers

RCT. Simplify monitoring.





Would you like more analysis?

Would you like more functions or an exclusive service app for your customers? Do you want to optimise the processes of different areas in your company with digital tools? Your merchandise management and billing departments or facility management should receive the data they need - no more and no less?

Tell us your ideas and requirements! RCT's team of programmers will design and develop customised monitoring applications for you, integrate the data into your existing ERP systems, mobile phone apps, web shops and online systems and much more!

About RCT

RCT Remote Control Technology, based in Gladenbach, Germany, is one of the leading IoT solution providers for the smart remote monitoring of tank installations in demanding Ex environments in the energy industry and of operating states in building services.

The company supports energy suppliers, petrol station operators as well as public utilities, municipalities and property management companies on the path to digital transformation and taps the potential of the "Internet of Things" for more efficient business processes.

Remote Control Technology GmbH

Turmstraße 15 D-35075 Gladenbach

T +49 (0) 6462 419880 F +49 (0) 6462 4198810

info@rct-monitor.de www.rct-monitor.de

Managing Director: Martin Meyer Commercial Register: Marburg Local Court, HRB number 4752 VAT number: DE233715541 Tax number: 2024250271

Photos: RCT, Digital Fotogroup GmbH & Shutterstock Status: 04/2022 Subject to change without notice

Remote Control Technology